

# **RETROFIT INDUCTION UNIT - TALL BOY**

## OPTIONS:

- COIL ORIENTATION (SEE PAGE 2) INLET LOCATION (SEE PAGE 3)
- INLET DAMPER
- (SEE PAGE 6) VOLUME FLOW REGULATOR (SEE PAGE 7)
- PLENUM DAMPER (SEE PAGE 3) (SEE PAGE 4)
- ELECTRIC HEATER
- HANGER MOUNTING
- CONDENSATE PAN
- CONTROL DETAILS

## NOZZLE SIZE:

406	
506	
608	
605	
603	

□ 601

## COIL TYPE:

2P1C-NODV - 2 PIPES, 1 CIRCUIT □ 2P1C-NOU - 2 PIPES, 1 CIRCUIT W/ DRAIN AND VENTS □ 2P2C-NODV - 2 PIPES, 2 CIRCUITS □ 2P2C-NODV - 2 PIPES, 2 CIRCUITS □ 2P2C-DV - 2 PIPES, 2 CIRCUITS W/ DRAIN AND VENTS □ 4P1C-NODV - 4 PIPES, 1 CIRCUIT □ 4P1C-DV - 4 PIPES, 1 CIRCUIT W/ DRAIN AND VENTS □ 4P2C-NODV - 4 PIPES, 2 CIRCUITS □ 4P2C-DV - 4 PIPES, 2 CIRCUITS W/ DRAIN AND VENTS

(SEE PAGE 5)

(SEE PAGE 5)

(SEE PAGE 8)

## COIL CONNECTION:

□ SWT - 1/2" SWEAT □ FNPT- 1/2" NPT-FEMALE □ MNPT - 1/2" NPT-MALE

INLET SIZE:

#### 🗆 3 - 3" ROUND 4 - 4" ROUND

## LINT SCREEN:

□ NONE (DEFAULT) LS - LINT SCREEN

## INSULATION:

□ NONE (DEFAULT) □ INT - INTERNAL 1/2" FIBERFREE EXT - EXTERNAL 1/2" FIBERFREE □ INEX - INTERNAL & EXTERNAL

# **PROTECTIVE FILM:**

□ NONE (DEFAULT) □ PF - PROTECTIVE FILM ON INLET AND DISCHARGE

## ELEVATION

□ SEA LEVEL \_\_FT □ HIGH ALTITUDE \_

NOTES:

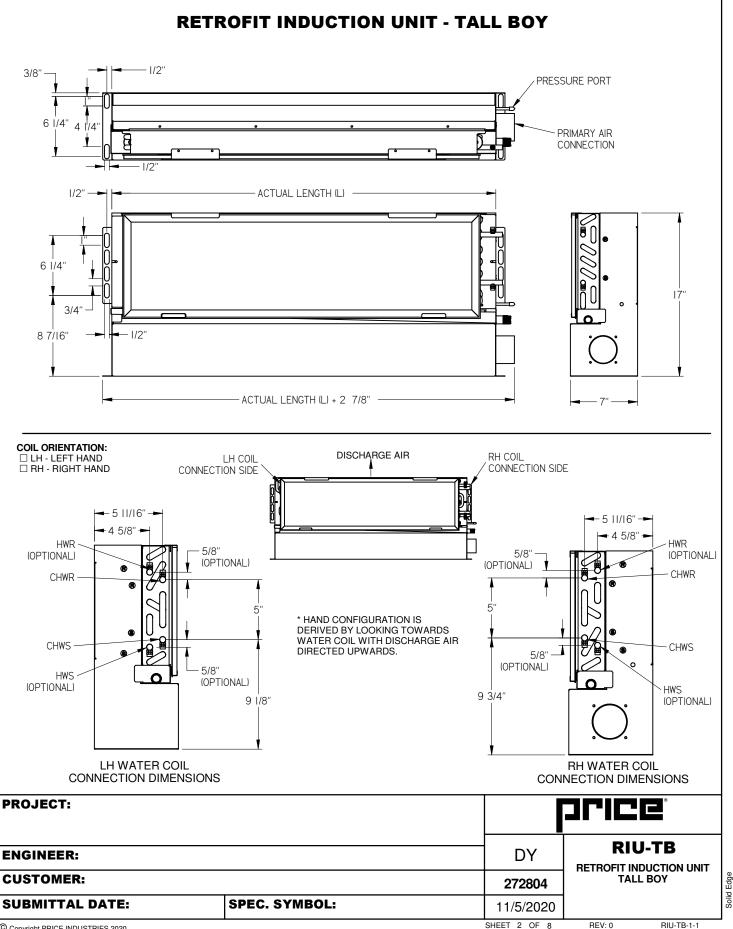
• STANDARD CONSTRUCTION: 20 GAUGE CONSTRUCTION (STEEL) FACTORY TOLERANCE ± 1/32"

NOMINAL LENGTH	ACTUAL LENGTH (L)	
24"	24.000"	
32"	32.000"	
40"	40.000"	
52"	52.000"	
64"	64.000"	
76"	76.000"	
88"	88.000"	
	LENGTH 24" 32" 40" 52" 64" 76"	

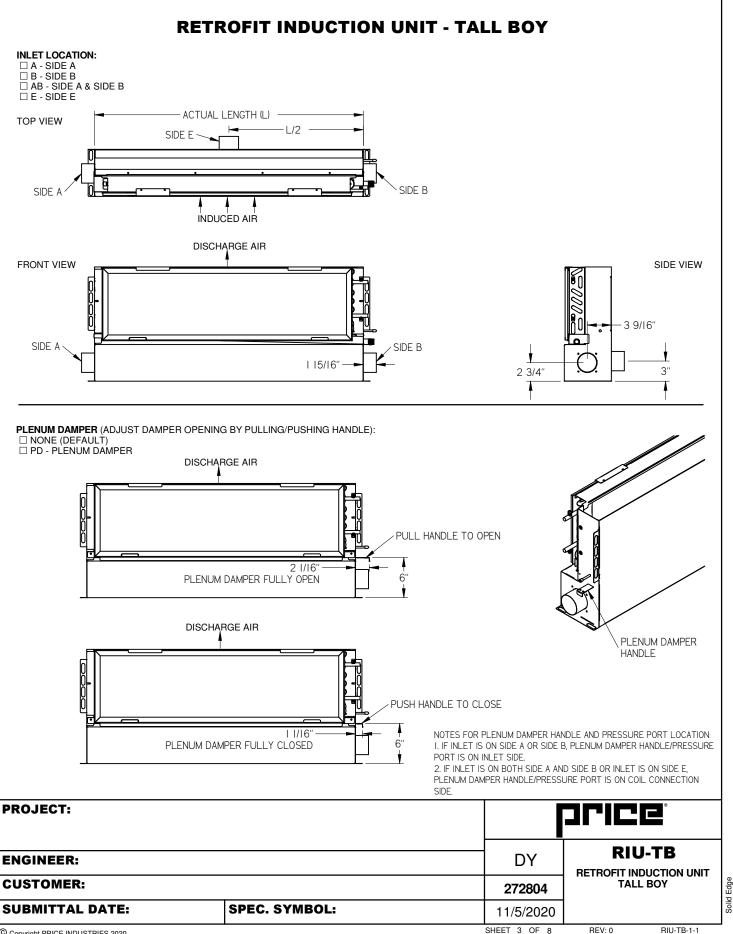
PROJECT: ENGINEER: CUSTOMER:			<b>PLICE</b>	
		DY		
		272804	TALL DOV	
SUBMITTAL DATE:	SPEC. SYMBOL:	11/5/2020	1	
© Copyright PBICE INDUSTRIES 2020		SHEET 1 OF 8	REV: 0 RIU-TB-1-1	

Solid Edge












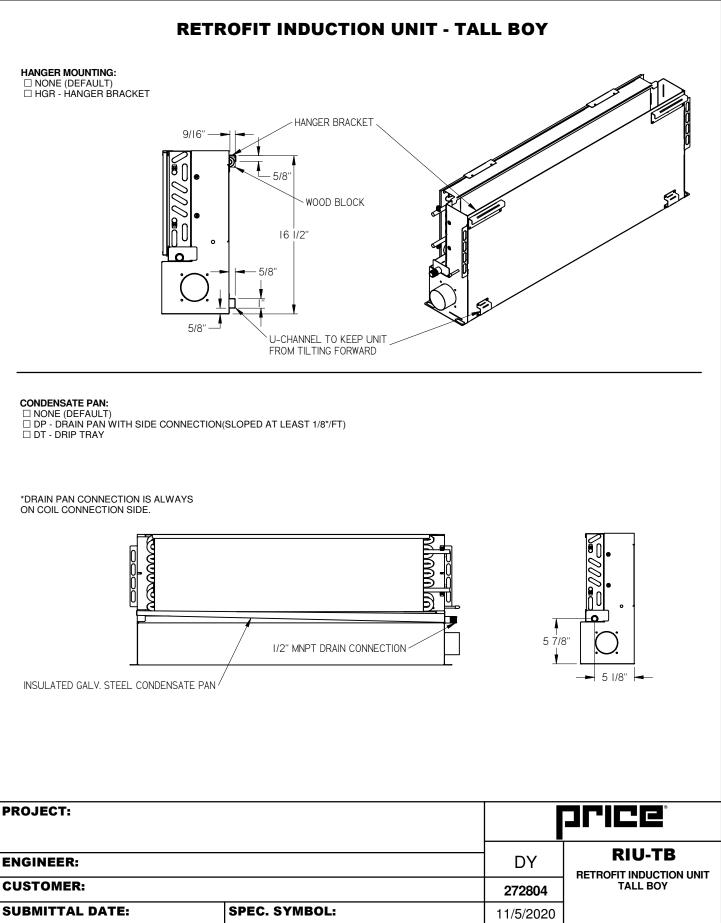


SHEET 4 OF 8

REV: 0

RIU-TB-1-1



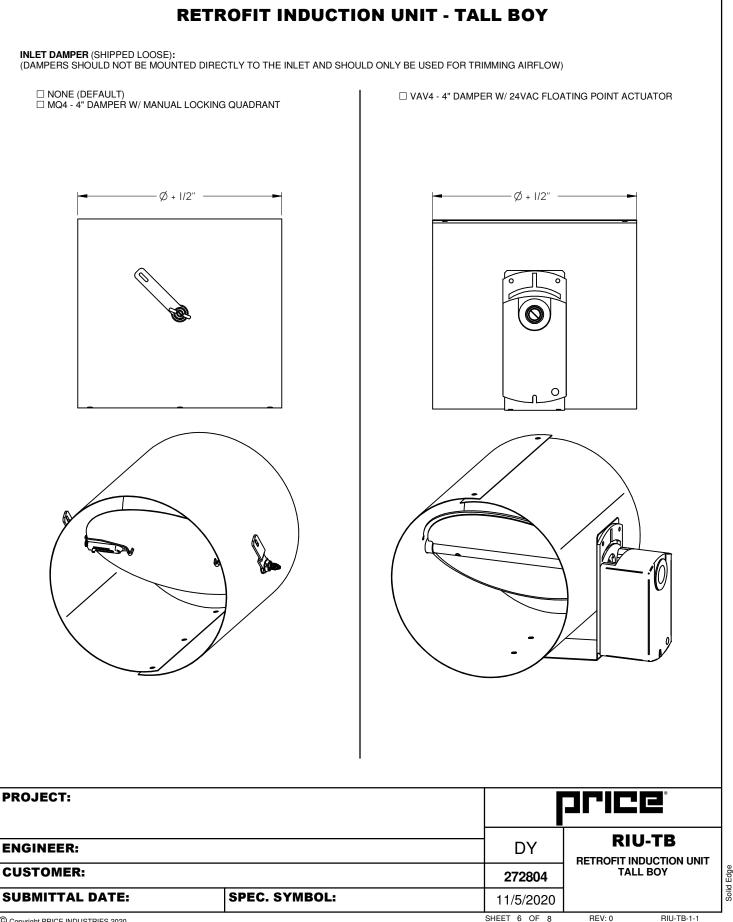


RIU-TB-1-1

Edge

Solid





RIU-TB-1-1





